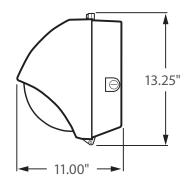
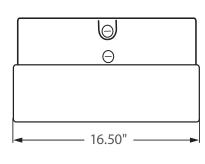
16" WALL PACK - FLOOD TYPE FIXTURES **ROUNDED LENS**







Incredible 100,000 hrs

GENERAL DESCRIPTION

Neptun's LED Flood type Wall Pack fixtures feature classic form and durability to make it an excellent choice for new construction or retrofit applications. LED-21 series fixtures feature high output LED's and custom engineered optics to provide excellent uniformity and efficiency. It can replace existing HID & HPS fixtures up to 250 Watts.

APPLICATION

- **Building Accent Lighting**
- Landscape Lighting
- Security Lighting
- Parking Lot Lighting
- Area Lighting
- Storage Area Lighting
- Stairwell Lighting
- Passageway Lighting

STRUCTURE, MATERIALS, & FEATURES

- · Heavy-gauge, die-cast aluminum housing.
- Heat and impact resistant borosilicate glass lens.
- Corrosion resistant electrocoat dark bronze finish (custom colors available).
- Hinged aluminum door frame incorporates stainless steel hardware.
- Continuous silicone gasket surrounds lens for weather tight seal.
- High Output COB LED's with borocilicate glass lens optics.
- High power factor, low THD driver with 6kV/3kA surge protection. Optional 20kV/10kA surge protector available.
- InstantON flicker-free Cold Start and Hot Re-Start.
- Up to 20 years Maintenance free operation.
- 5 Year Warranty on complete fixture. (LED's, Driver, & Housing)
- Optional: Bi-Level Dimming, 0-10V Dimming, Remote Monitoring and ON/ OFF Control, DC 24V Operation - Solar Compatible

ORDERING INFORMATION

Sample Number: LED-21080-RFLD-UNV-0-10VDIM-850-LD-120V-BRZ Custom options and accessories available. Please consult factory

Series	Wattage	Lens	Voltage	Options	Color Temp	Accessories	Color
		-	-				-
LED-21 = Wall Pack	080 = 80 W 100 = 100 W	RFLD = Round Lens Flood Type	UNV = 120-277 VAC 347V = 347 VAC 480V = 480 VAC 24VDC = 24VDC	0-10VDIM = 0-10V Dimming BL-DIM = Bi-Level Dimming * * Includes Motion Sensor ** Contact Factory for dimming options	830 = 3000°K 835 = 3500°K 841 = 4100°K 850 = 5000°K AMB = Amber (585-595nm)	LD-120V = Photocell 120VAC LD-277V = Photocell 277VAC MD = Motion Sensor ON/OFF SP = 20kV/10kA surge protector	BRZ = Bronze * Custom Colors Available

Dimming 50%

0 - 10V







lightinnovations@work™

LED

16" WALL PACK - FLOOD TYPE FIXTURES ROUNDED LENS

PRODUCT INFORMATION

Model No.	Description	Input Watts	Delivered Lumens	Universal Line Voltage (VAC)	Max Line Current (Amp) @ 120 - 277	THD	Power Factor	Weight
LED-21080RFLD-UNV	Wall Pack - Flood Type	82	9,070	120-277	0.69 - 0.30	<15%	>0.95	20 lbs
LED-21100RFLD-UNV	Wall Pack - Flood Type	102	11,420	120-277	0.87 - 0.37	<15%	>0.95	20 lbs

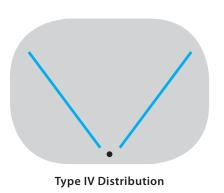
SPECIFICATIONS

Driver	Constant Current
Start Method	InstantON
Hot Re-start	InstantON
Driver UL Rating	Class 1
Driver UL Outdoor Rated	.Wet Location
Sound Rating	Class A
ANSI Surge Protection	
Driver Off-State Draw	.0 Watts
Universal Input Line Voltage	120-277 VAC
Input Line Frequency	.50/60 Hz
Projected (L70) @ 25°C	.> 100,000 hrs.
Color Temperature	
Color Rendering Index (CRI)	> 80

	Minimum Starting Temperature	40°C
	Maximum Starting Temperature	+50°C
	Lumens per Watt	> 110
	Shock / Vibration Resistant	
•	Power Factor	> 0.95
	Total Harmonic Distortion	< 15%
	Inrush Current Peak	< 10 Amp
	FCC Compliance	Part 15, Subp. C
	ETL Listed / UL Standard 1598	Yes
	Housing IP Rating	IP65
	Driver IP Rating	
	Warranty	

MOUNTING OPTIONS

PHOTOMETRICS (See Complete IES File)



Neptun Light, Inc. 13950 Business Center Drive Lake Forest, IL 60045 Fax: 847.735.8004

Neptun Light, Inc. reserves the right to change materials or modify the design of its product without notification as part of the company's continuing product improvement program.

©2002-2018 Neptun Light, Inc. All rights reserved.

Spec. Rev. 1-2018