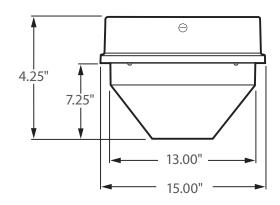


Solar Compatible Induction 15" CONICAL CANOPY FIXTURES

24VDC OPERATION





Incredible OFF GRID Operation

GENERAL DESCRIPTION

Neptun's 15" cone Induction canopy fixture features classic design and durability to be used in new construction or retrofit applications. The 13 series canopy fixture features excellent optics for increased visibility and security with horizontal and vertical footcandles to evenly illuminate parking garages. The 24 Volt DC driver allows for compatible use with Solar or Wind powered systems. It can replace existing HID canopy or parking garage fixtures up to 200 Watts.

APPLICATION

- · Solar Parking Garage Lighting
- · Solar Canopy Lighting
- · Solar Gas Station Lighting
- · Solar Indoor Lighting
- Solar Storage Lighting
- Solar Security Lighting
- Solar Area Lighting

ORDERING INFORMATION

STRUCTURE, MATERIALS, & FEATURES

- · Heavy-gauge, die-cast aluminum housing.
- High efficiency, heat and impact resistant, UV protected, non yellowing polycarbonate lens / refractor.
- · Custom designed anodized aluminum reflectors for superior illuminance.
- · Corrosion resistant electrocoat dark bronze finish (custom colors available).
- · Easy removal lens with (4) stainless steel screws.
- Continuous silicone gasketing surrounds lens for weather tight seal.
- · Inductively coupled circular induction bulb.
- High power factor, 24 Volt DC ballast.
- · Instant-On flicker-free Cold Start and Hot Re-Start.
- High quality glare-free light with high CRI above (83).
- Bright white light (5000°K) for greater visibility and safety.
- · Advance phosphors for high lumen output and high lumen maintenance.
- Up to 20 year maintenance free operation.
- 10 Year Warranty.

Sample Number: 13040-24VDC-850-LD-120V-BRZ Custom options and accessories available. Please consult factory

Series	Lamp Wattage	Voltage	Color Temp	Accessories	Color	
	-	_	-	-	-	
13 = 15" Conical Canopy	040 = 40 W	24VDC = 24 VDC	830 = 3000°K	LD = Light Detector / Photocell	BRZ = Dark Bronze	
	080 = 80 W 100 = 100 W		841 = 4100°K 850 = 5000°K * * Standard	MD = Motion Sensor Detector	* Custom Colors Available	
			" Standard			



service@neptunlight.com

lightinnovations@work™

www.NeptunLight.com

888.735.8330



Solar Compatible Induction 15" CONICAL CANOPY FIXTURES

PRODUCT INFORMATION

Model No.	Description	Rated Watts	Input Watts	lnitial Lumens	Input Line Voltage (VDC)	Max Line Current (Amp)	Power Factor	Weight
13040-24VDC	15" Conical Canopy	40	41	3,200	24	1.74	0.98	10 lbs
13080-24VDC	15" Conical Canopy	80	82	6,400	24	3.49	0.98	12 lbs
13100-24VDC	15" Conical Canopy	100	105	8,000	24	4.37	0.98	12 lbs

SPECIFICATIONS

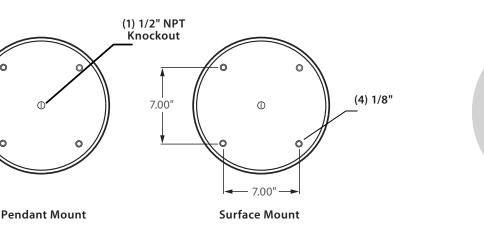
- Ballast Type Electronic
- Start Method InstantON Hot Re-start InstantON

- Ballast Off-State Draw0 Watts
- .
- Lumen Maintenance @75,000Hrs>70%

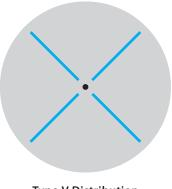
- Minimum Starting Temperature-20°F
- Initial Lumens per Watt
 80

- · IP Rating IP65

MOUNTING OPTIONS



PHOTOMETRICS (See Complete IES File)



Type V Distribution

Neptun Light, Inc. 13950 Business Center Drive Lake Forest, IL 60045 Fax: 847.735.8004

Neptun Light, Inc. reserves the right to change materials or modify the design of its product without notification as part of the company's continuing product improvement program. ©2002-2013 Neptun Light, Inc. All rights reserved.

Spec. Rev. 1-2013

888.735.8330

service@neptunlight.com

www.NeptunLight.com