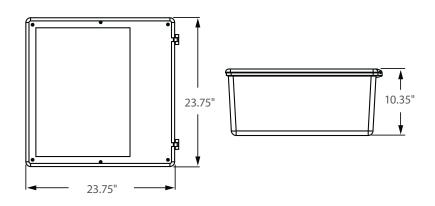
INDUCTION 23" FLOOD FIXTURES





Incredible 100,000 hrs

GENERAL DESCRIPTION

Neptun's 23" Induction flood fixture combines classic form and versatility to make it an excellent choice for new construction or retrofit applications. The 39 series flood fixture is offered in a variety of wattages and mounting options to provide maximum flexibility in all types of applications. It can replace existing HID & HPS fixtures up to 1000W.

APPLICATION

- · Parking Lot Lighting
- · Car Lot Lighting
- · Area & Storage Lighting
- · Street Lighting
- · Walkway Lighting
- · Building Accent Lighting
- · Sign / Monument Lighting

STRUCTURE, MATERIALS, & FEATURES

- · Heavy-gauge, die-cast aluminum housing.
- · Custom designed anodized aluminum reflectors for superior illuminance.
- · Heat and impact resistant tempered flat glass lens. (IESNA full-cutoff)
- · Integral structural support plate for mounting arm ensures strength.
- · Corrosion resistant electrocoat dark bronze finish (custom colors available).
- · Hinged aluminum door frame incorporates stainless steel hardware.
- · Continuous silicone gasketing surrounds lens for weather tight seal.
- · Inductively coupled circular induction bulb.
- · High power factor, low THD electronic ballast with surge protection.
- · Instant-On flicker-free Cold Start and Hot Re-Start.
- · High quality glare-free light with high CRI above (83).
- · Bright white light (5000°K) for greater visibility and safety.
- · Advance phosphors for high lumen output and high lumen maintenance.
- · Up to 20 year maintenance free operation with 10 Year Warranty.

ORDERING INFORMATION

Sample Number: 39250-UNV-SF-850-MD-FSGS-BRZ Custom options and accessories available. Please consult factory

Series	Wattage	Voltage	Mounting	Color Temp	Accessories	Color	
			-				
39 = 23" Flood	200 = 200 W 250 = 250 W 300 = 300 W 400 = 400 W 500 = 500 W	UNV = 120-277 VAC 347 V = 347 VAC 480 V = 480 VAC	SF = Slip Fitter YK = Yoke Bracket	830 = 3000°K 841 = 4100°K 850 = 5000°K * * Standard	LD = Light Detector/Photocell MD = Motion Sensor Detector FSGS = Front Side Glare Shield	BRZ = Dark Bronze * Custom Colors Available	







lightinnovations@work™



PRODUCT INFORMATION

Model No.	Description	Rated Watts	Input Watts	Initial Lumens	Universal Line Voltage (VAC)	Max Line Current (Amp) @ 120 - 277	THD	Power Factor	Weight
39200-UNV	23"FLOOD Fixture	200	210	16,000	120-277	1.75-0.75	<10%	0.98	55 lbs
39250-UNV	23"FLOOD Fixture	250	262	20,000	120-277	2.18-0.94	<10%	0.98	55 lbs
39300-UNV*	23"FLOOD Fixture	300	315	24,000	120-277	2.62-1.13	<10%	0.98	60 lbs
39400-UNV*	23"FLOOD Fixture	400	420	32,000	120-277	3.50-1.51	<10%	0.98	60 lbs
39500-UNV*	23"FLOOD Fixture	500	525	40,000	120-277	4.37-1.89	<10%	0.98	60 lbs

^{*} Features dual bulbs & ballasts

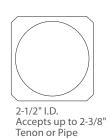
SPECIFICATIONS

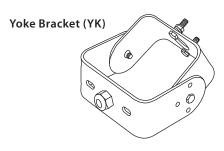
	Ballast Type	
٠	Start Method	InstantON
	Hot Re-start	InstantON
	Universal Input Line Voltage	120-277 VAC
٠	Input Line Frequency	50/60 Hz
٠	Lamp Operating Frequency	250 kHz
	Ballast Off-State Draw	0 Watts
•	Sound Rating	Class A
	ANSI Surge Protection	
	Lamp / Ballast System Life	. 100,000 Hrs.
•	Lumen Maintenance @75,000Hrs	> 70%
	Color Temperature	5000°K
•	Color Rendering Index (CRI)	

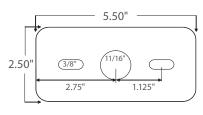
	Minimum Starting Temperature	20°F
	Maximum Starting Temperature	160°F
	Initial Lumens per Watt	
	Shock / Vibration Resistant	
	Power Factor	> 0.98
	Total Harmonic Distortion	< 10%
	Inrush Current Peak	< 10 Amp
•	ETL Listed / UL Standard 1598	Yes
	FCC Compliance	Part 18, Subp. C
	EPA Rating	1.77
	IP Rating	
	Warranty	10 Year

MOUNTING OPTIONS









PHOTOMETRICS (See Complete IES File)



Type V Distribution

Neptun Light, Inc. 13950 Business Center Drive Lake Forest, IL 60045 Fax: 847.735.8004

Neptun Light, Inc. reserves the right to change materials or modify the design of its product without notification as part of the company's continuing product improvement program.

©2002-2016 Neptun Light, Inc. All rights reserved.

Spec. Rev. 4-2016

Spec. Rev. 4-20