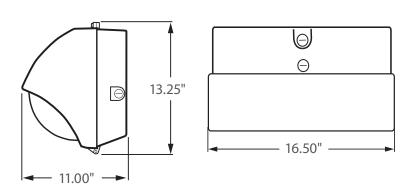


### INDUCTION

16" WALL PACK - SEMI CUT-OFF FIXTURES
ROUNDED LENS





## Incredible 100,000 hrs

#### **GENERAL DESCRIPTION**

Neptun's 18" Induction Flood Type Wall Pack fixtures feature classic form and durability to make it an excellent choice for new construction or retrofit applications. Neptun's Induction Wall Pack fixtures feature a high CRI and bright white 5000°K color temperature for increased safety and security. It can replace existing HID fixtures up to 400W.

#### **APPLICATION**

- · Building Accent Lighting
- · Landscape Lighting
- · Security Lighting
- · Parking Lot Lighting
- · Area Lighting
- · Storage Area Lighting

### STRUCTURE, MATERIALS, & FEATURES

- · Heavy-gauge, die-cast aluminum housing.
- Custom designed anodized aluminum reflectors for superior illuminance.
- · Heat and impact resistant rounded borosilicate glass lens.
- · Corrosion resistant electrocoat dark bronze finish (custom colors available).
- · Hinged aluminum door frame incorporates stainless steel hardware.
- · Continuous silicone gasketing surrounds lens for weather tight seal.
- · Inductively coupled rectangular induction bulb.
- · High power factor, low THD electronic ballast with surge protection.
- · Instant-On flicker-free Cold Start and Hot Re-Start.
- · High quality glare-free light with high CRI above (83).
- · Bright white light (5000°K) for greater visibility and safety.
- Advance phosphors for high lumen output and high lumen maintenance.
- · Up to 20 year maintenance free operation.
- · 10 Year Warranty.
- · Optional: DC 24V Operation Solar Compatible

### **ORDERING INFORMATION**

Sample Number: 21080-RFLD-UNV-850-LD-120V-BRZ Custom options and accessories available. Please consult factory

Series	Wattage	Lens Type	Voltage	Color Temp	Accessories	Color	
	_	-	-				
21 = Wall Pack	080 = 80 W 100 = 100 W 120 = 120 W 150 = 150 W 200 = 200 W	RFLD = Flood Type Rounded Lens	UNV = 120-277 VAC 24VDC = 24V DC * * Only Available up to 100W	830 = 3000°K 841 = 4100°K 850 = 5000°K* * Standard	LD-120V = Photocell - 120V LD-277V = Photocell - 277V MD = Motion Sensor	BRZ = Dark Bronze * Custom Colors Available	





*lightinnovations@work*™



### INDUCTION

## WALL PACK - SEMI CUT-OFF FIXTUR

#### PRODUCT INFORMATION

Model No.	Description	Rated Watts	Input Watts	Initial Lumens	Universal Line Voltage (VAC)	Max Line Current (Amp) @ 120 - 277	THD	Power Factor	Weight
21080-RL-SCT-U	IV Wall Pack - Semi Cut-Off	80	82	6,400	120-277	0.69-0.30	<10%	0.98	20 lbs
21100-RL-SCT-U	Wall Pack - Semi Cut-Off	100	105	8,000	120-277	0.87-0.37	<10%	0.98	20 lbs
21120-RL-SCT-U	Wall Pack - Semi Cut-Off	120	125	9,600	120-277	1.05-0.45	<10%	0.98	20 lbs
21150-RL-SCT-U	Wall Pack - Semi Cut-Off	150	158	12,000	120-277	1.31-0.56	<10%	0.98	23 lbs
21200-RL-SCT-U	IV Wall Pack - Semi Cut-Off	200	210	16,000	120-277	1.74-0.75	<10%	0.98	23 lbs

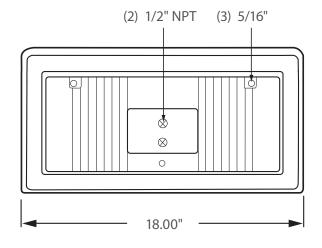
### **SPECIFICATIONS**

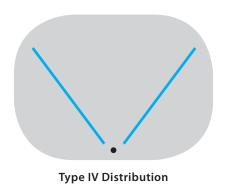
٠	Ballast Type	Electronic
	Start Method	
	Hot Re-start	InstantON
	Universal Input Line Voltage	120-277 VAC
	Input Line Frequency	
	Lamp Operating Frequency	250 kHz
	Ballast Off-State Draw	.0 Watts
	Sound Rating	Class A
	ANSI Surge Protection	. Class A
	Lamp / Ballast System Life	. 100,000 Hrs.
٠	Lumen Maintenance @75,000Hrs	> 70%
	Color Temperature	.5000°K

· Color Rendering Index (CRI)	83
· Minimum Starting Temperature	20°F
· Maximum Starting Temperature	160°F
· Lumens per Watt	
· Shock / Vibration Resistant	Yes
Power Factor	
· Total Harmonic Distortion	
· Inrush Current Peak	< 10 Amp
<ul> <li>ETL Listed / UL Standard 1598</li> </ul>	
FCC Compliance	
· IP Rating	
· Warranty	

### MOUNTING OPTIONS

# PHOTOMETRICS (See Complete IES File)





Neptun Light, Inc. 13950 Business Center Drive Lake Forest, IL 60045 Fax: 847.735.8004

Neptun Light, Inc. reserves the right to change materials or modify the design of its product without notification as part of the company's continuing product improvement program.

©2002-2016 Neptun Light, Inc. All rights reserved.

Spec. Rev. 4-2016