

# Incredible 100,000 hrs

# **GENERAL DESCRIPTION**

Neptun's LED Flood fixtures feature classic form and durability to make it an excellent choice for new construction or retrofit applications. Neptun's LED-331 series fixtures feature high output LED's and custom engineered optics to provide excellent uniformity and efficiency. It can replace existing HID & HPS fixtures up to 175 Watts.

# APPLICATION

- Building Accent Lighting
- Landscape Lighting
- Security Lighting
- Parking Lot Lighting
- Area Lighting
- Storage Area Lighting
- Sign Lighting

# **ORDERING INFORMATION**

# STRUCTURE, MATERIALS, & FEATURES

- Heavy-gauge, die-cast aluminum housing.
- · Corrosion resistant electrocoat bronze finish (custom colors available).
- Aluminum door frame incorporates stainless steel hardware.
- · Adjustable Yoke bracket or Slip-Fitter mounting arm included.
- · Correlated Color Temperature of (5000°K) for greater visibility and safety.
- High Output COB LED's with borocilicate glass lens optics.
- High power factor, low THD driver with 6kV/3kA surge protection. Optional 20kV/10kA surge protector available.
- InstantON flicker-free Cold Start and Hot Re-Start.
- · Up to 15 years Maintenance free operation.
- 5 Year Warranty on complete fixture. (LED's, Driver, & Housing)
- **Optional:** 0-10V Dimming, Bi-Level Dimming, Remote Monitoring and ON/ OFF Control, DC 24V Operation Solar Compatible

Sample Number: LED-331060-UNV-0-10VDIM-YK-850-LD-120V-T3-BRZ Custom options and accessories available. Please consult factory

Series	Wattage	Voltage	Options	Mounting	Color Temp	Accessories	Optics	Color
	_	_			_	-	_	-
LED-331= Flood	<b>040</b> = 40 W <b>060</b> = 60 W <b>080</b> = 80 W	<b>UNV</b> = 120-277 VAC <b>347V</b> = 347 VAC <b>480V</b> = 480 VAC <b>24VDC</b> = 24 VDC	O-10VDIM = 0-10V Dimming BL-DIM = Bi-Level Dimming * * Includes Motion Sensor	SF = Slip Fitter YK = Yoke Bracket	<b>835</b> = 3500°K <b>841</b> = 4100°K <b>850</b> = 5000°K * * Standard	LD-120V = Photocell 120V Operation LD-277V = Photocell 277V Operation MD = Motion Sensor ON/OFF	<b>T3</b> = NEMA 7 x 7 <b>T5</b> = NEMA 5 x 5	BRZ = Bronze * Custom Colors Available
			** Contact Factory for dimming options			<b>SP</b> = 20kV/10kA surge protector		



# *lightinnovations@work*™

service@neptunlight.com

www.NeptunLight.com

888.7<u>35.8330</u>



# **FLOOD FIXTURES** W/ SLIP-FITTER OR YOKE MOUN

#### **PRODUCT INFORMATION**

Model No.	Description	Rated Watts	Input Watts	Delivered Lumens	Universal Line Voltage (VAC)	Max Line Current (Amp) @ 120 - 277	THD	Power Factor	Weight
LED-331040-UNV	LED Flood Fixture	40	42	4,800	120-277	0.35 - 0.15	<20%	>0.90	15 lbs.
LED-331060-UNV	LED Flood Fixture	60	62	7,200	120-277	0.52 - 0.22	<20%	>0.90	15 lbs.
LED-331080-UNV	LED Flood Fixture	80	82	9,600	120-277	0.69 - 0.30	<20%	>0.90	15 lbs.

Yoke Bracket (YK)

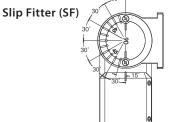
#### SPECIFICATIONS

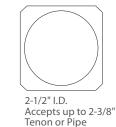
- Start Method ......InstantON
- Hot Re-start ..... InstantON
- Driver UL Rating .....Class 1
- Sound Rating ..... Class A
- ANSI Surge Protection ......IEEE C62.41 C High
- Driver Off-State Draw ......0 Watts
- Universal Input Line Voltage ...... 120-277 VAC

# 

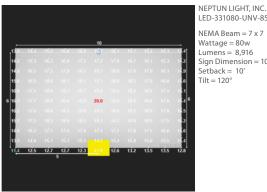
。O

### MOUNTING OPTIONS

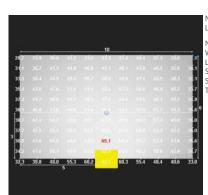




# **PHOTOMETRICS** (See Complete IES File)



LED-331080-UNV-850-T3 NEMA Beam = 7 x 7 Wattage = 80w \_umens = 8,916 Sign Dimension = 10'W x 6'H Setback = 10'



۲

0

Ø

ÓD

NEPTUN LIGHT, INC. LED-331080-UNV-850-T5 NEMA Beam = 5 x 5 Wattage = 80w Lumens = 8,916 Sign Dimension =  $10'W \times 6'H$ Setback = 10' Tilt = 120°

2.50'

Neptun Light, Inc. 13950 Business Center Drive Lake Forest, IL 60045 Fax: 847.735.8004

Neptun Light, Inc. reserves the right to change materials or modify the design of its product without notification as part of the company's continuing product improvement program. ©2002-2016 Neptun Light, Inc. All rights reserved. Spec. Rev. 7-2016

#### service@neptunlight.com

#### www.NeptunLight.com

888.735.8330

5.50"

11/16

1 1 2 5

(3/8"

2.75