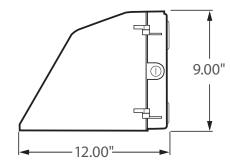
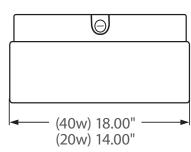


Emergency Battery Backup







please consult the DLC Qualified Products List at www.designlights.org/qpl

Incredible 100,000 hrs

GENERAL DESCRIPTION

Neptun's LED Full Cut-Off Wall Pack fixtures feature classic form and durability to make it an excellent choice for new construction or retrofit applications. LED-21 series fixtures feature high output LED's and custom engineered optics to provide excellent uniformity and efficiency. It can replace existing HID & HPS fixtures up to 150 Watts.

APPLICATION

- Building Accent Lighting
- Landscape Lighting
- Security Lighting
- Parking Lot Lighting
- Area Lighting
- Storage Area Lighting
- Stairwell Lighting
- Passageway Lighting

ORDERING INFORMATION

STRUCTURE, MATERIALS, & FEATURES

- · Heavy-gauge, die-cast aluminum housing.
- · Heat and impact resistant flat glass lens.
- Corrosion resistant electrocoat dark bronze finish (custom colors available).
- $\cdot \;$ Hinged aluminum door frame incorporates stainless steel hardware.
- Continuous silicone gasket surrounds lens for weather tight seal.
- High Output COB LED's with borocilicate glass lens optics.
- High power factor, low THD driver with 6kV/3kA surge protection. Optional 20kV/10kA surge protector available.
- InstantON flicker-free Cold Start and Hot Re-Start.
- $\cdot~$ Up to 15 years Maintenance free operation.
- · 5 Year Warranty on complete fixture. (LED's, Driver, & Housing)
- 90min Emergency Battery Backup system during power outages.

Sample Number: LED-21040FCT-UNV-EM-BB-850-BRZ Custom options and accessories available. Please consult factory

Series	Wattage	Lens	Driver System	Color Temp	Accessories	Color
	-	-	-			-
LED-21 = Wall Pack	020 = 20 W 040 = 40 W	FCT = Full Cut-Off	UNV-EM-BB = 120-277 VAC w/ Emergency Battery Backup System (90 Min.)	830 = 3000°K 835 = 3500°K 841 = 4100°K 850 = 5000°K AMB = Amber (585-595nm)	LD-120V = Photocell 120VAC LD-277V = Photocell 277VAC MD = Motion Sensor SP = 20kV/10kA surge protector	BRZ = Bronze * Custom Colors Available



lightinnovations@work™

service@neptunlight.com

www.NeptunLight.com

888.735.8330



WALL PACK - FULL CUT-OFF FIXTUR EM - BATTERY BACKUP SYST

PRODUCT INFORMATION

Model No.	Description	lmput Watts	Delivered Lumens	Universal Line Voltage (VAC)	Max Line Current (Amp) @ 120 - 277	THD	Power Factor	Weight
LED-21020SCT-UNV	Wall Pack - EM	21	2,400	120-277	0.22 - 0.08	<15%	>0.95	12 lbs
EM-BB	5w Battery Backup	5.2	582					
LED-21040SCT-UNV	Wall Pack - EM	41	4,600	120-277	0.48 - 0.20	<15%	>0.95	20 lbs
EM-BB	10w Battery Backup	10.2	1,140					

SPECIFICATIONS

- Driver Constant Current
- Start MethodInstantON
- Hot Re-startInstantON

- ANSI Surge ProtectionIEEE C62.41 C High
- Driver Off-State Draw0 Watts
- Universal Input Line Voltage 120-277 VAC

SPECIFICATIONS (EMERGENCY BACKUP)

- LED Driver
 Constant Current

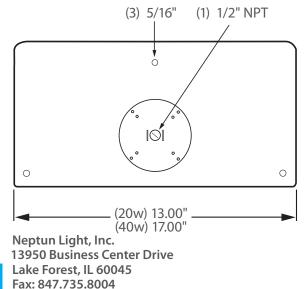
•	Minimum	Starting	Temperature	-40°	C
---	---------	----------	-------------	------	---

- Maximum Starting Temperature+50°C

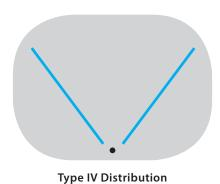
- FCC CompliancePart 15, Subp. C
- ETL Listed / UL Standard 1598 Yes
- Driver IP Rating IP67

- · Charging Time≥24 hours

MOUNTING OPTIONS



PHOTOMETRICS (See Complete IES File)



Neptun Light, Inc. reserves the right to change materials or modify the design of its product without notification as part of the company's continuing product improvement program. ©2002-2018 Neptun Light, Inc. All rights reserved. Spec. Rev. 1-2018

888.735.8330

service@neptunlight.com

www.NeptunLight.com