

# Incredible 100,000 hrs

#### **GENERAL DESCRIPTION**

Neptun's LED High-Mast fixture features classic form and durability to be used in new construction or retrofit applications. The LED-HM62 series fixture features excellent optics and its rugged design allows for use in a variety outdoor applications. It can replace existing HID & HPS fixtures up to 1500 Watts.

#### **APPLICATION**

- · High-Mast Lighting
- · Sports Field Lighting
- · Yard Lighting
- · Area & Storage Lighting

# STRUCTURE, MATERIALS, & FEATURES

- · Heavy-gauge, die-cast aluminum housing with cooling fins.
- · Heat and impact resistant tempered glass lens with anti-glare diffuser.
- · Continuous silicone gasket surrounds lens for weather tight seal.
- · Adjustable yoke mount or pole mount available.
- · Instant-On flicker-free Cold Start and Hot Re-Start.
- · LED engine design with Advanced Thermal Management.
- · High Output LED's.
- High power factor, low THD driver with 6kV/3kA surge protection.
   Optional 20kV/10kA surge protector available.
- · Up to 15 year maintenance free operation.
- · 5 Year Warranty on complete fixture. (LED's, Driver, & Housing)
- Optional: 0-10V Dimming, Wi-Fi Control, Remote Monitoring and ON/ OFF Control

## ORDERING INFORMATION

Sample Number: LED-HM62-500-UNV-0-10VDIM-YK-850-B25-LD Custom options and accessories available. Please consult factory

Series	Wattage	Voltage	Options	Mounting	Color Temp	Optics	Accessories	
<b>LED-HM62</b> = High-Mast	<b>500</b> = 500 W	UNV = 120-277 VAC 347V = 347 VAC 480V = 480 VAC	<b>0-10VDIM</b> = 0-10V Dimming * Contact Factory for dimming options.	YK = Adjustable Yoke PM = Pipe Mount ** ** Special Order	<b>835</b> = 3500°K <b>841</b> = 4100°K <b>850</b> = 5000°K * * Standard	<b>B25</b> = 25° Beam <b>B45</b> = 45° Beam <b>B60</b> = 60° Beam <b>B90</b> = 90° Beam <b>B100</b> = 100° Beam	LD = Twist-Lock Photocell SP = 20kV/10kA surge protector	





*lightinnovations@work*™



### **PRODUCT INFORMATION**

Model No.	Description	Rated Watts	Input Watts	Delivered Lumens	Universal Line Voltage (VAC)	Max Line Current (Amp) @ 120 - 277	THD	Power Factor	Weight
LED-HM62-500-UNV	High-Mast Fixture	500	502	45,000	120-277	4.37 - 1.89	<20%	>0.90	60 lbs

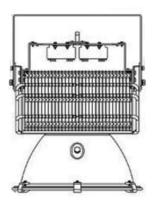
#### **SPECIFICATIONS**

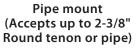
•	Driver	Constant Current
	Start Method	InstantON
	Hot Re-start	InstantON
	Power Supply	350mA
	Driver UL Rating	
	Driver UL Outdoor Rated	Wet Location
	Sound Rating	
	ANSI Surge Protection	IEEE C62.41 C High
	Current Crest Factor	
	Load Regulation: 5% output current variat	ion across load range
	Line Regulation: 1% output voltage variati	on across voltage range
	Driver Off-State Draw	0 Watts
	Vibration Compliance	3G
	Universal Input Line Voltage	120-277 VAC
	Input Line Frequency	50/60 Hz
	Projected (L70) @ 25°C	

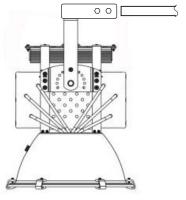
	Color Temperature	5,000°K
	Color Rendering Index (CRI)	
	Minimum Starting Temperature	
•	Maximum Starting Temperature	
٠	Lamens per water	> 90
٠	Shock / Vibration Resistant	Yes
٠	Power Factor	> 0.90
٠	Total Harmonic Distortion	< 20%
٠	Inrush Current Peak	< 10 Amp
٠	FCC Compliance	Part 15, Subp. C
٠	EPA Rating	2.47 ft. <sup>2</sup>
٠	Housing IP Rating	
٠	Driver IP Rating	IP67
٠	Optics IP Rating	IP65
	Warranty	

#### MOUNTING OPTIONS


## 216° ADJUSTABLE YOKE BRACKET







# PHOTOMETRICS (See Complete IES File)



Neptun Light, Inc. 13950 Business Center Drive Lake Forest, IL 60045 Fax: 847.735.8004

Neptun Light, Inc. reserves the right to change materials or modify the design of its product without notification as part of the company's continuing product improvement program.

©2002-2016 Neptun Light, Inc. All rights reserved. Spec. Rev. 7-2016