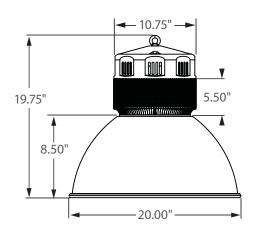
20" ALUMINUM HIGH BAY FIXTURES



** AVAILABLE ** Dimming 50% 0 - 10V



Incredible 100,000 hrs

GENERAL DESCRIPTION

 $please\ consult\ the\ DLC\ Qualified\ Products\ List\ at\ www.designlights.org/qpl$

Neptun's 20" LED High Bay fixtures combine architectural design and versatility to make it an excellent choice for new construction or retrofit applications. The low bay fixture features a frosted lens design to create an even glow illumination and minimize glare. It can replace existing HID & HPS low bay fixtures up to 400W.

APPLICATION

- · Retail Lighting
- Showroom Lighting
- **Grocery Store Lighting**
- Area & Storage Lighting

STRUCTURE, MATERIALS, & FEATURES

- 20" Aluminum hood with silver powder coat finish.
- Aluminum cast heat sink for excellent thermal management.
- High Output COB LED's.
- High power factor, low THD driver with 6kV/3kA surge protection.
- High performance Thermal Management system.
- Instant-On flicker-free Cold Start and Hot Re-Start.
- Bright white light (5000°K) for greater visibility and safety.
- LED engine design with Advanced Thermal Management.
- Up to 15 year maintenance free operation.
- 5 Year Warranty on complete fixture. (LED's, Driver, & Housing)
- Optional: Bi-Level Dimming, 0-10V Dimming, Wi-Fi Control, Remote Monitoring and ON/ OFF Control

ORDERING INFORMATION

Sample Number: LED-19120-AL-UNV-BL-DIM-850-MD-C3 Custom options and accessories available. Please consult factory

Series	Wattage	Reflector	Voltage	Options	ССТ	Accesories	Options	
LED-19 = High Bay	120 = 120 W 150 = 150 W 180 = 180 W 200 = 200 W 240 = 240 W	AL = Aluminum	UNV = 120-277 VAC 347V = 347 VAC 480V = 480 VAC	O-10VDIM = 0-10V Dimming BL-DIM = Bi-Level Dimming * * Includes Motion Sensor ** Contact Factory for	835 = 3500°K 841 = 4100°K 850 = 5000°K* * Standard	MD = Motion Sensor ON/OFF DLH = Day Light Harvesting* * Offered with 0-10V Dimming)	C3* = 3' Cord-No Plug (other lengths available C6 = 6' cord) PC3 = 3' Cord with NEMA Plug (verify plug type when ordering) PDM = 3/4" Knockout * Standard	









lightinnovations@work™









20" ALUMINUM HIGH BAY FIXTURES

PRODUCT INFORMATION


Model No.	Description	Rated Watts	Input Watts	Delivered Lumens	Universal Line Voltage (VAC)	Max Line Current (Amp) @ 120 - 277	THD	Power Factor	Weight
LED-19120-AL-UNV	LED High Bay Fixture	120	122	13,200	120-277	1.05 - 0.45	<20%	>0.90	20 lbs
LED-19150-AL-UNV	LED High Bay Fixture	150	152	16,500	120-277	1.31 - 0.56	<20%	>0.90	20 lbs
LED-19180-AL-UNV	LED High Bay Fixture	180	182	19,800	120-277	1.57 - 0.70	<20%	>0.90	20 lbs
LED-19200-AL-UNV	LED High Bay Fixture	200	203	22,000	120-277	1.75 - 0.75	<20%	>0.90	20 lbs
LED-19240-AL-UNV	LED High Bay Fixture	240	243	26,400	120-277	2.10 - 0.90	<20%	>0.90	20 lbs

SPECIFICATIONS

J. 2011 10711101110	
· Driver	Constant Current
Start Method	InstantON
Hot Re-start	InstantON
Power Supply	350mA
Driver UL Rating	
Driver UL Outdoor Rated	
Sound Rating	Class A
ANSI Surge Protection	IEEE C62.41 C High
Driver Off-State Draw	0 Watts
· Universal Input Line Voltage	120-277 VAC
Input Line Frequency	50/60 Hz
 Projected (L70) @ 25°C 	> 100,000 hrs.
Color Temperature	5,000°K

	Color Rendering Index (CRI)	>80
•	Minimum Starting Temperature	
•	Maximum Starting Temperature	+50°C
	Lumens per Watt	> 100
•	Shock / Vibration Resistant	
•	Power Factor	> 0.90
•	Total Harmonic Distortion	< 20%
•	Inrush Current Peak	< 10 Amp
•	FCC Compliance	Part 15, Subp. C
•	ETL Listed / UL Standard 1598	Yes
•	Housing IP Rating	IP43
•	Driver IP Rating	IP67
•	Warranty	5 Year

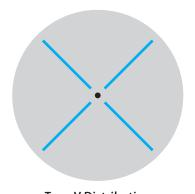
MOUNTING OPTIONS



Pendant Mount (Verify NPT size with factory)



PHOTOMETRICS (See Complete IES File)



Type V Distribution

Neptun Light, Inc. 13950 Business Center Drive Lake Forest, IL 60045 Fax: 847.735.8004

Neptun Light, Inc. reserves the right to change materials or modify the design of its product without notification as part of the company's continuing product improvement program.

©2002-2016 Neptun Light, Inc. All rights reserved. Spec. Rev. 7-2016