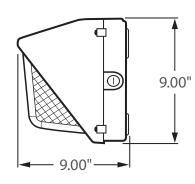
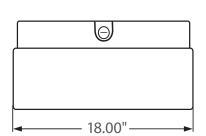


Solar Compatible LED 18" WALL PACK - FLOOD FIXTURES

24VDC OPERATION







Incredible OFF GRID Operation

GENERAL DESCRIPTION

Neptun's 18" Flood Type Wall Pack fixtures feature classic form and durability to make it an excellent choice for new construction or retrofit applications. Neptun's LED Wall Pack fixtures feature a bright white 5000°K color temperature for increased safety and security. The 24 Volt DC driver allows for compatible use with Solar or Wind powered systems. It can replace existing HID fixtures up to 250 Watts.

APPLICATION

- Solar Building Accent Lighting
- Solar Landscape Lighting
- Solar Security Lighting
- Solar Parking Lot Lighting
- Solar Area Lighting
- Solar Storage Area Lighting

STRUCTURE, MATERIALS, & FEATURES

- · Heavy-gauge, die-cast aluminum housing.
- Custom designed anodized aluminum reflectors for superior illuminance.
- Silicone potted heat sink for increased life.
- Heat and impact resistant borosilicate glass lens.
- Corrosion resistant electrocoat dark bronze finish (custom colors available).
- Hinged aluminum door frame incorporates stainless steel hardware.
- Continuous silicone gasketing surrounds lens for weather tight seal.
- Correlated Color Temperature of 5000°K for greater visibility and safety.
- 40 PCS High Output LED's
- High power factor, 24 Volt DC driver.
- InstantON flicker-free Cold Start and Hot Re-Start.
- Up to 15 years Maintenance free operation.
- 5 Year Warranty on complete fixture. (LED's, Driver, & Housing)

ORDERING INFORMATION

Sample Number: LED-21080FLD-24VDC-750-LD-GRY Custom options and accessories available. Please consult factory

Source	Series	Wattage	Туре	Color Temp	Voltage	Accessories	Color
		-			-	_	
LED	21 = Wall Pack	080 = 80W 100 = 100W	FLD = Flood Type	24VDC = 24 VDC	735 = 3500°K 741 = 4100°K 750 = 5000°K* * Standard	LD = Photocell /Light Detector MD = Motion Sensor Detector	BRZ = Dark Bronze * Custom Colors available



lightinnovations@work™



Solar Compatible LED 18" WALL PACK - FLOOD FIXTURES

PRODUCT INFORMATION

Model No.	Description	Rated Watts	Input Watts	Initial Lumens	Input Line Voltage (VDC)	Max Line Current (Amp)	Power Factor	Weight
LED-21080FLD-24VDC	Wall Pack - Flood Type	80	82	6,000	24	3.49	>0.98	20 lbs
LED-2100FLD-24VDC	Wall Pack - Flood Type	100	102	7,000	24	4.37	>0.98	20 lbs

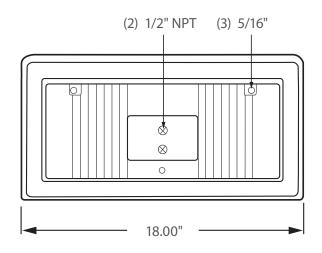
SPECIFICATIONS

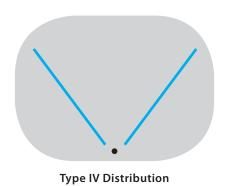
	LED Driver	
	Power Supply	
•	Start Method	InstantON
•	Hot Re-start	InstantON
•	Input Line Voltage	24 VDC
•	Input Line Frequency	50/60 Hz
•	Driver Off-State Draw	0 Watts
•	Sound Rating	Class A
	LED / Driver System Life	70,000 Hrs.
•	Lumen Maintenance @50,000Hrs	>70%
•	Color Temperature	5000°K

٠	Color Rendering Index (CRI)	>70
	Minimum Starting Temperature	40°C
	Maximum Starting Temperature	50°C
	Lumens per Watt	>70
	Power Factor	
	Shock / Vibration Resistant	Yes
	ETL Listed / UL Standard 1598	Yes
	FCC Compliance	Part 18, Subp. C
	IP Rating	
	Warranty	

MOUNTING OPTIONS

PHOTOMETRICS (See Complete IES File)





Neptun Light, Inc. 13950 Business Center Drive Lake Forest, IL 60045 Fax: 847.735.8004

Neptun Light, Inc. reserves the right to change materials or modify the design of its product without notification as part of the company's continuing product improvement program.

©2002-2013 Neptun Light, Inc. All rights reserved. Spec. Rev. 1-2013