

Incredible 100,000 hrs

GENERAL DESCRIPTION

Neptun's LED Flood fixtures feature classic form and durability to make it an excellent choice for new construction or retrofit applications. Neptun's LED-61 series fixtures feature high output LED's and custom engineered optics to provide excellent uniformity and efficiency. It can replace existing HID & HPS fixtures up to 100 Watts.

APPLICATION

- Building Accent Lighting
- Landscape Lighting
- Security Lighting
- Parking Lot Lighting
- Area Lighting
- Storage Area Lighting
- Sign Lighting

ORDERING INFORMATION

STRUCTURE, MATERIALS, & FEATURES

- Heavy-gauge, die-cast aluminum housing.
- · Heat and impact resistant tempered glass lens with anti-glare diffuser.
- · Corrosion resistant electrocoat finish (custom colors available).
- \cdot Continuous silicone gasket surrounds lens for weather tight seal.
- Tool-less entry design for easy maintenance and installation.
- Adjustable yoke bracket mounting included.
- High Output COB LED's with borocilicate glass lens optics.
- High power factor, low THD driver with 6kV/3kA surge protection.
- · InstantON flicker-free Cold Start and Hot Re-Start.
- · Up to 15 years Maintenance free operation.
- 5 Year Warranty on complete fixture. (LED's, Driver, & Housing)
- **Optional:** 0-10V Dimming, Remote Monitoring and ON/ OFF Control, DC 24V Operation Solar Compatible

Sample Number: LED-61020-UNV-0-10VDIM-850-B90-GRY Custom options and accessories available. Please consult factory

Series	Wattage	Voltage	Color Temp	Beam Spread	Color	
				_		
LED-61 = Flood Light	020 = 20W 030 = 30W	UNV = 120-277 VAC 24VDC = 24 VDC	835 = 3500°K 841 = 4100°K 850 = 5000°K * * Standard	B90 = 90° Beam	GRY = Grey * Custom Colors Available	



service@neptunlight.com

lightinnovations@work™



ARCHITECTURAL FLOOD FIXTURES

PRODUCT INFORMATION

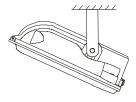
Model No.	Description	Rated Watts	Input Watts	Delivered Lumens	Universal Line Voltage (VAC)	Max Line Current (Amp) @ 120 - 277	THD	Power Factor	Weight
LED-61020-UNV	LED Flood Fixture	20	21	2,200	120-277	0.17 - 0.07	<20%	>0.90	5 lbs
LED-61030-UNV	LED Flood Fixture	30	31	3,300	120-277	0.26 - 0.11	<20%	>0.90	7 lbs

SPECIFICATIONS

- Start MethodInstantON
- Hot Re-start InstantON
- Driver UL RatingClass 1
- Sound RatingClass A
- ANSI Surge ProtectionIEEE C62.41 C High
- Driver Off-State Draw0 Watts

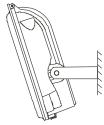
•	Color Rendering Index (CRI)	>80
	Beam Angle	
	Minimum Starting Temperature	
•	Maximum Starting Temperature	+50°C
•	Lumens per Watt	> 100
	Shock / Vibration Resistant	
	Power Factor	
•	Total Harmonic Distortion	< 20%
•	Inrush Current Peak	< 10 Amp
•	FCC Compliance	Part 15, Subp. C
	Housing IP Rating	
	Driver IP Rating	
	Warranty	

MOUNTING OPTIONS



Ceiling Mount

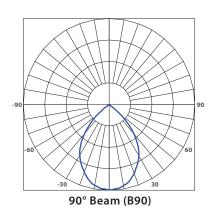
PHOTOMETRICS (See Complete IES File)



Wall Mount



Ground Mount



Neptun Light, Inc. 13950 Business Center Drive Lake Forest, IL 60045 Fax: 847.735.8004

Neptun Light, Inc. reserves the right to change materials or modify the design of its product without notification as part of the company's continuing product improvement program. ©2002-2016 Neptun Light, Inc. All rights reserved.

Spec. Rev. 1-2017

888.735.8330

service@neptunlight.com

www.NeptunLight.com