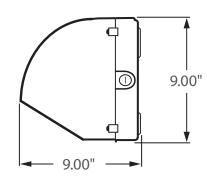
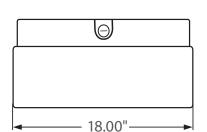


Solar Compatible LED 18" WALL PACK - SEMI CUT-OFF FIXTURES

24VDC OPERATION







Incredible OFF GRID Operation

GENERAL DESCRIPTION

Neptun's 18" Semi Cut-Off Type Wall Pack fixtures feature classic form and durability to make it an excellent choice for new construction or retrofit applications. Neptun's LED Wall Pack fixtures feature a bright white 5000°K color temperature for increased safety and security. The 24 Volt DC driver allows for compatible use with Solar or Wind powered systems. It can replace existing HID fixtures up to 250 Watts.

APPLICATION

- Solar Building Accent Lighting
- Solar Landscape Lighting
- Solar Security Lighting
- Solar Parking Lot Lighting
- Solar Area Lighting
- Solar Storage Area Lighting

STRUCTURE, MATERIALS, & FEATURES

- · Heavy-gauge, die-cast aluminum housing.
- Custom designed anodized aluminum reflectors for superior illuminance.
- Silicone potted heat sink for increased life.
- Heat and impact resistant flat glass lens.
- Corrosion resistant electrocoat dark bronze finish (custom colors available).
- Hinged aluminum door frame incorporates stainless steel hardware.
- Continuous silicone gasketing surrounds lens for weather tight seal.
- Correlated Color Temperature of (5000°K) for greater visibility and safety.
- 40 PCS High Output LED's
- High power factor, 24 Volt DC driver.
- InstantON flicker-free Cold Start and Hot Re-Start.
- Up to 15 years Maintenance free operation.
- 5 Year Warranty on complete fixture. (LED's, Driver, & Housing)

ORDERING INFORMATION

Sample Number: LED-21080SCT-24VDC-750-LD-BRZ Custom options and accessories available. Please consult factory

Source	Series	Wattage	Туре	Voltage	Color Temp	Accessories	Color
				-	-		
LED 2'	1 = Wall Pack	080 = 80 W 100 = 100 W	SCT = Semi Cut-Off	24VDC = 24 VDC	735 = 3500°K 741 = 4100°K 750 = 5000°K * * Standard	LD = Photocell /Light Detector MD = Motion Sensor Detector	BRZ = Dark Bronze * Custom Colors available





lightinnovations@work™



Solar Compatible LED 18" WALL PACK - SEMI CUT-OFF FIXTURES

PRODUCT INFORMATION

Model No.	Description	Rated Watts	Input Watts	Initial Lumens	Input Line Voltage (VDC)	Max Line Current (Amp)	Power Factor	Weight
LED-21080SCT-24VDC	Wall Pack - Semi Cut-Off	80	82	6,000	24	3.49	>0.98	20 lbs
LED-2100SCT-24VDC	Wall Pack - Semi Cut-Off	100	102	7,000	24	4.37	>0.98	20 lbs

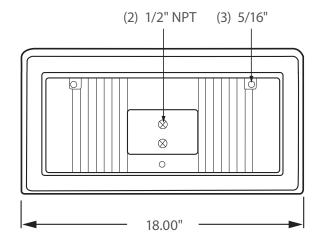
SPECIFICATIONS

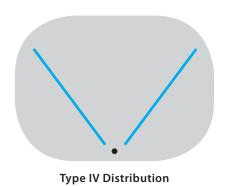
	Start Method Hot Re-start Input Line Voltage Input Line Frequency Driver Off-State Draw Sound Rating LED / Driver System Life	
•	Lumen Maintenance @50,000Hrs . Color Temperature	>70%

•	Color Rendering Index (CRI)	>70
	Minimum Starting Temperature	
	Maximum Starting Temperature	
	Lumens per Watt	>70
	Power Factor	
	Shock / Vibration Resistant	Yes
	ETL Listed / UL Standard 1598	Yes
	FCC Compliance	Part 18, Subp. C
	IP Rating	
	Warranty	5 Year

MOUNTING OPTIONS

PHOTOMETRICS (See Complete IES File)





Neptun Light, Inc. 13950 Business Center Drive Lake Forest, IL 60045 Fax: 847.735.8004

Neptun Light, Inc. reserves the right to change materials or modify the design of its product without notification as part of the company's continuing product improvement program.

©2002-2013 Neptun Light, Inc. All rights reserved. Spec. Rev. 1-2013