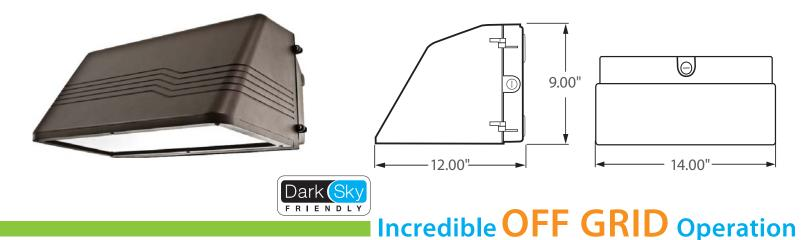


Solar Compatible LED 14" WALL PACK - FULL CUT-OFF FIXTURES

24VDC OPERATION



GENERAL DESCRIPTION

Neptun's 14" Full Cut-Off Type Wall Pack fixtures feature classic form and durability to make it an excellent choice for new construction or retrofit applications. Neptun's LED Wall Pack fixtures feature a bright white 5000°K color temperature for increased safety and security. The 24 Volt DC driver allows for compatible use with Solar or Wind powered systems. It can replace existing HID fixtures up to 150 Watts.

APPLICATION

- Solar Building Accent Lighting
- Solar Landscape Lighting
- Solar Security Lighting
- · Solar Parking Lot Lighting
- Solar Area Lighting
- Solar Storage Area Lighting

STRUCTURE, MATERIALS, & FEATURES

- Heavy-gauge, die-cast aluminum housing.
- · Custom designed anodized aluminum reflectors for superior illuminance.
- · Silicone potted heat sink for increased life.
- Heat and impact resistant flat glass lens.
- · Corrosion resistant electrocoat dark bronze finish (custom colors available).
- Hinged aluminum door frame incorporates stainless steel hardware.
- $\,\cdot\,$ Continuous silicone gasketing surrounds lens for weather tight seal.
- Correlated Color Temperature of 5000°K for greater visibility and safety.
- · 40 PCS High Output LED's
- High power factor, 24 Volt DC driver.
- · InstantON flicker-free Cold Start and Hot Re-Start.
- · Up to 15 years Maintenance free operation.
- · 5 Year Warranty on complete fixture. (LED's, Driver, & Housing)

ORDERING INFORMATION

Sample Number: LED-21040FCT-24VDC-750-LD-GRY Custom options and accessories available. Please consult factory

Source	Series	Wattage	Туре	Color Temp	Voltage	Accessories	Color	
	-	-		-			-	
LED	21 = Wall Pack	040 = 40W	FCT = Full Cut-Off	24VDC = 24 VDC	735 = 3500°K	LD = Photocell /Light Detector	BRZ = Dark Bronze	
		055 = 55W 070 = 70W			741 = 4100°K 750 = 5000°K *	MD = Motion Sensor Detector	* Custom Colors available	
					* Standard			



lightinnovations@work™

service@neptunlight.com

www.NeptunLight.com

888.735.<u>8330</u>



Solar Compatible LED 14" WALL PACK - FULL CUT-OFF FIXTURES

PRODUCT INFORMATION

Model No.	Description	Rated Watts	Input Watts	Initial Lumens	Input Line Voltage (VDC)	Max Line Current (Amp)	Power Factor	Weight
LED-21040FCT-24VDC	Wall Pack - Full Cut-Off	40	42	3,200	24	1.74	>0.98	18 lbs
LED-21055FCT-24VDC	Wall Pack - Full Cut-Off	55	57	4,400	24	2.40	>0.98	18 lbs
LED-21070FCT-24VDC	Wall Pack - Full Cut-Off	70	72	5,600	24	3.06	>0.98	18 lbs

SPECIFICATIONS

- LED Driver Constant Current
- .
- Start Method InstantON Hot Re-startInstantON

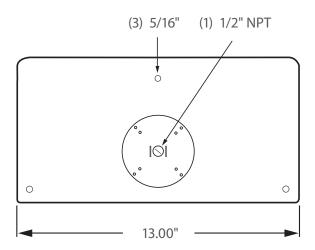
- Driver Off-State Draw0 Watts

- Lumen Maintenance @50,000Hrs>70%

- Color Rendering Index (CRI)>70
- Minimum Starting Temperature-40°C
- Lumens per Watt>70

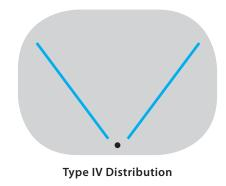
- ETL Listed / UL Standard 1598 Yes
- FCC CompliancePart 18, Subp. C
- IP RatingIP65

MOUNTING OPTIONS



Neptun Light, Inc. 13950 Business Center Drive Lake Forest, IL 60045 Fax: 847.735.8004

PHOTOMETRICS (See Complete IES File)



Neptun Light, Inc. reserves the right to change materials or modify the design of its product without notification as part of the company's continuing product improvement program. ©2002-2013 Neptun Light, Inc. All rights reserved.

Spec. Rev. 1-2013

888.735.8330

service@neptunlight.com

www.NeptunLight.com