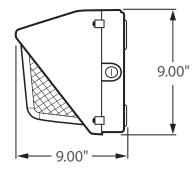
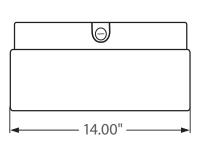


# Solar Compatible LED 14" WALL PACK - FLOOD FIXTURES

## **24VDC OPERATION**







# Incredible OFF GRID Operation

#### **GENERAL DESCRIPTION**

Neptun's 14" Flood Type Wall Pack fixtures feature classic form and durability to make it an excellent choice for new construction or retrofit applications. Neptun's LED Wall Pack fixtures feature a bright white 5000°K color temperature for increased safety and security. The 24 Volt DC driver allows for compatible use with Solar or Wind powered systems. It can replace existing HID fixtures up to 150 Watts.

#### APPLICATION

- · Solar Building Accent Lighting
- Solar Landscape Lighting
- Solar Security Lighting
- · Solar Parking Lot Lighting
- Solar Area Lighting
- Solar Storage Area Lighting

### STRUCTURE, MATERIALS, & FEATURES

- Heavy-gauge, die-cast aluminum housing.
- · Custom designed anodized aluminum reflectors for superior illuminance.
- Silicone potted heat sink for increased life.
- · Heat and impact resistant borosilicate glass lens.
- · Corrosion resistant electrocoat dark bronze finish (custom colors available).
- Hinged aluminum door frame incorporates stainless steel hardware.
- · Continuous silicone gasketing surrounds lens for weather tight seal.
- · Correlated Color Temperature of 5000°K for greater visibility and safety.
- 40 PCS High Output LED's
- High power factor, 24 Volt DC driver.
- InstantON flicker-free Cold Start and Hot Re-Start.
- $\cdot~$  Up to 15 years Maintenance free operation.
- · 5 Year Warranty on complete fixture. (LED's, Driver, & Housing)

#### ORDERING INFORMATION

Sample Number: LED-21040FLD-24VDC-750-LD-GRY Custom options and accessories available. Please consult factory

| Source | Series                | Wattage  | Туре                    | Voltage               | Color Temp  | Accessories   | Color   |  |
|--------|-----------------------|--|-------------------------|-----------------------|---|---|---|--|
|        | -                     |  | -                       | -                     | -   | -   |   |  |
|        |                       |  |                         |                       |   |   |   |  |
| LED    | <b>21</b> = Wall Pack | <b>040</b> = 40W<br><b>055</b> = 55W<br><b>070</b> = 70W | <b>FLD</b> = Flood Type | <b>24VDC</b> = 24 VDC | <b>735</b> = 3500°K<br><b>741</b> = 4100°K<br><b>750</b> = 5000°K * | LD = Photocell /Light Detector<br>MD = Motion Sensor Detector | BRZ = Dark Bronze<br>* Custom Colors<br>available |  |
|        |                       |  |                         |                       | * Standard  |   |   |  |
|        |                       |  |                         |                       |   |   |   |  |



# *lightinnovations@work*™

service@neptunlight.com

www.NeptunLight.com

888.735.8330



# Solar Compatible LED 14" WALL PACK - FLOOD FIXTURES

#### **PRODUCT INFORMATION**

| Model No.          | Description            | Rated<br>Watts | Input<br>Watts | Initial<br>Lumens | Input<br>Line Voltage<br>(VDC) | Max Line<br>Current<br>(Amp) | Power<br>Factor | Weight |
|--------------------|------------------------|----------------|----------------|-------------------|--------------------------------|------------------------------|-----------------|--------|
| LED-21040FLD-24VDC | Wall Pack - Flood Type | 40             | 42             | 3,200             | 24                             | 1.74                         | >0.98           | 18 lbs |
| LED-21055FLD-24VDC | Wall Pack - Flood Type | 55             | 57             | 4,400             | 24                             | 2.40                         | >0.98           | 18 lbs |
| LED-21070FLD-24VDC | Wall Pack - Flood Type | 70             | 72             | 5,600             | 24                             | 3.06                         | >0.98           | 18 lbs |

#### SPECIFICATIONS

- . LED Driver ...... Constant Current
- .
- Start Method ..... InstantON Hot Re-start ......InstantON

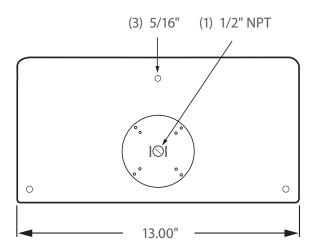
- Driver Off-State Draw .....0 Watts

- Lumen Maintenance @50,000Hrs .....>70%

- Color Rendering Index (CRI) .....>70
- Minimum Starting Temperature .....-40°C
- Lumens per Watt .....>70

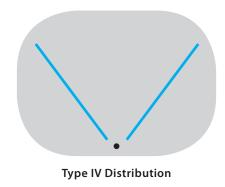
- FCC Compliance ......Part 18, Subp. C

#### MOUNTING OPTIONS



Neptun Light, Inc. 13950 Business Center Drive Lake Forest, IL 60045 Fax: 847.735.8004

**PHOTOMETRICS** (See Complete IES File)



Neptun Light, Inc. reserves the right to change materials or modify the design of its product without notification as part of the company's continuing product improvement program. ©2002-2013 Neptun Light, Inc. All rights reserved.

Spec. Rev. 8-2012

888.735.8330

service@neptunlight.com

www.NeptunLight.com