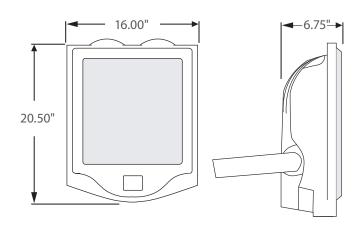


# INDUCTION FLOOD FIXTURES





# Incredible 100,000 hrs

#### **GENERAL DESCRIPTION**

Neptun's Induction Flood fixtures features classic form and durability to make it an excellent choice for new construction or retrofit applications. The 50 series flood features a high-impact internally flutted glass reflector/lens and adjustable yoke bracket mount. It can replace existing HID & HPS fixtures up to 250W.

#### **APPLICATION**

- · Building Accent Lighting
- · Landscape Lighting
- · Sign Lighting
- · Flag Pole Lighting
- · Security Lighting
- · Area Lighting

## STRUCTURE, MATERIALS, & FEATURES

- · Heavy-gauge, die-cast aluminum housing.
- · Custom designed anodized aluminum reflectors for superior illuminance.
- · Heat and impact resistant, tempered, internally grooved flat glass lens.
- · Yoke bracket mounting to allow for adjustable tilt.
- · Corrosion resistant electrocoat grey finish (custom colors available).
- · Hinged aluminum door frame incorporates stainless steel hardware.
- · Continuous silicone gasketing surrounds lens for weather tight seal.
- · Inductively coupled circular induction bulb.
- · High power factor, low THD electronic ballast with surge protection.
- Instant-On flicker-free Cold Start and Hot Re-Start.
- · High quality glare-free light with high CRI above (83).
- · Bright white light (5000°K) for greater visibility and safety.
- · Advance phosphors for high lumen output and high lumen maintenance.
- · Up to 20 year maintenance free operation with 10 Year Warranty.
- · Optional: DC 24V Operation Solar Compatible

#### ORDERING INFORMATION

Sample Number: 50080-UNV-850-GRY Custom options and accessories available. Please consult factory

Series	Lamp Wattage	Voltage	Color Temp	Color	
<b>50</b> = Flood Light Fixture	<b>080</b> = 80 W <b>100</b> = 100 W <b>120</b> = 120 W	UNV = 120-277 VAC 24VDC = 24V DC * * only availabe up to 100w	830 = 3000°K 841 = 4100°K 850 = 5000°K * * Standard	GRY = Grey * Custom Colors Available	







*lightinnovations@work*™



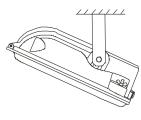
#### **PRODUCT INFORMATION**

Model No.	Description	Rated Watts	Input Watts	Initial Lumens	Universal Line Voltage (VAC)	Max Line Current (Amp) 120 - 277	THD	Power Factor	Weight
50080-UNV	Flood Fixture	80	82	6,800	120-277	0.69-0.30	<10%	0.98	20 lbs
50100-UNV	Flood Fixture	100	105	8,000	120-277	0.87-0.37	<10%	0.98	20 lbs
50120-UNV	Flood Fixture	120	125	9,600	120-277	1.05-0.45	<10%	0.98	20 lbs

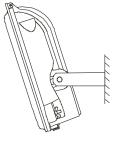
#### **SPECIFICATIONS**

· Ballast Type	Electronic
· Start Method	
· Hot Re-start	
· Universal Input Line Voltage	120-277 VAC
Input Line Frequency	50/60 Hz
· Lamp Operating Frequency	250 kHz
Ballast Off-State Draw	0 Watts
Sound Rating	Class A
ANSI Surge Protection	Class A
· Lamp / Ballast System Life	100,000 Hrs.
· Lumen Maintenance @75,000Hrs	> 70%
Color Temperature	5000°K

#### **MOUNTING OPTIONS**



**Ceiling Mount** 

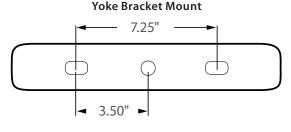


**Wall Mount** 



**Ground Mount** 

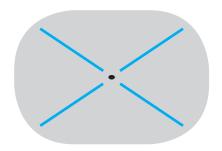
#### MOUNTING DIMENSIONS



**Adjustable Tilt Mounting Arm Included** 

Neptun Light, Inc. 13950 Business Center Drive Lake Forest, IL 60045 Fax: 847.735.8004

### PHOTOMETRICS (See Complete IES File)



Type V Distribution

Neptun Light, Inc. reserves the right to change materials or modify the design of its product without notification as part of the company's continuing product improvement program.

©2002-2016 Neptun Light, Inc. All rights reserved. Spec. Rev. 4-2016